

# FAST-TRAK

UNIVERSITY-BRANDED PORTFOLIO SIMULATIONS FOR YOUR BUSINESS SCHOOL OR TRADING ROOM



STOCKS • BONDS OPTIONS • FUTURES MUTUAL FUNDS





### Are you graduating business majors with no knowledge of the stock market?

#### Now, with your own universitybranded FAST-TRAK simulation, you can:

- Expose **all** of your business students to the markets, not just your finance majors
- Build your business school brand image
- Attract more students to your program
- Make better use of your school's trading room
- all for one low monthly fee!



## **FAST-TRAK**

NOW YOUR SCHOOL CAN HAVE ITS OWN CUSTOM-BRANDED STOCK PORTFOLIO SIMULATION FEATURING:

- LIVE Streaming Updates
- Real-Time Order Execution
- Branded Home Page & Site Color Scheme
- Professor Admin Dashboard for setup and class review

## EACH SITE INCLUDES THE FOLLOWING PAGES:

- Student Registration Form
- Rules, FAQs & Support Pages

DO

Ex

- Ticker Symbol Lookup
- Stock Charts
- Stock News
- Stock Order Screen
- Mutual Funds Order Screen
- Transaction History
- Individual Portfolio
   & Account View
- Class Rankings

0	Tran	isaction H	istor	Y			
NOYY NY	This Ho	oth View All					
6	This transac	tion history is for the	week of: J	anuary 1	4, 2009 .		
kers	TODAY'S	TRANSACTIONS					
a	# Trade Da	ite Order Sy	mbol	Quantity	Price Pai	d Commissi	on Buying Power Cha
ade			You h	ave not a	nade any tra	des today.	
r k	'oday's Net Cl	hange in Buying Po	wer				\$ 0.00
-	tal Current A	vailable Buying Po	wer				\$ 46,790.19
PR	EVIOUS TRAN	SACTIONS					
	Trade Date	Order Symbol		Quantity	Price Paid	Commission	Transaction Amount
L	10/15/08	Short GCG9.CH0		-7	85,220.00	25.00	\$96,515.00
2.1	0/23/08	Ruy CLTB MM		1	67,210.00	25.00	-67,235.00
2. 11	1/23/08	llay SWGWX.CH	6	1	1,195.00	25.00	-1,220.00
4. 30	/23/08 5	ell SWGWX.D#A		-1	1,190.00	25.00	1,165.00
5. 10/	23/06 Bu	y AAPE		250	93.66	25.00	-23,440.00
6. 10/2	3/08 8kg	RIMM		150	44.10	25.00	-19,870.00
7. 10/23	VOB Sell	AAPL	-2	50	96.33	25.00	24,057.50
8. 10/23/	08 Sell	12444	-45	0	45.60	25.00	20,495.00
9. 10/23/0	18 Buy	AAPL	240	1 1	5.64	25.00	-22,978.60
10. 10/23/04	B Buy	REMA	450	4	5.05	25.00	-20,302.00
1. 10/24/08	Sell	REMPI	-450	41	00	25.00	18,425.00
10/24/08	Sell	MPL	-240	90.		5,00	21,654.20
10/24/08	Sector Sector	WAL	-230	90.3	18 28	5,00	20,750.90
10/24/08		APL	230	94.00			-21,847.43
10/24/08	Buy PC		100	64.56	25.0		-6,481.00
10/24/0#	Buy AN	4	230	95.24	25.0	0	-21,930.20
0/24/08	Sell POT		100	64.67	25.00		6,442.00

Its easy to set up, easy for students to register, and easy for professors to track progress!

 Transaction History shows students all trades posted to account

	Equities											
	ACTION	SYMBOL	LAST PRICE	CHANGE	QTY	PRICE PAID	٨					
	COVER	IBM	\$85.53	-\$0.18	-282	Delayed	1					
	SELL CSCO		\$16.32	-\$0.08	23	Delayed	D					
	SELL AAPL		\$87.27	-\$1.39	276	Delayed	De					
	1											
Mu	Mutual Funds											
AC	TION SYME	BOL LA	ST PRICE	CHANGE	QTY	PRICE PAID	MI					

Portfolio Profit / Loss Screen Updates to show performance of each position every few seconds

	Home	Make a	Trade	My Portfolio	Quotes	Research	About			
	Class	Ra	nkir	ng					◄ Class Ranking	
	<ul><li>About</li><li>Prizes</li></ul>		Ove	erall Group Clas	5				encourages participation and competition	
	<ul><li> Rules</li><li> Change Passw</li></ul>	vord	RANK	USER DATE EN	ITERED CASH BAL	ANCE MARKET V	ALUE CURRENT VA	LUE % RETURN		
			1 <u>aj</u>	<u>kandy-3</u> 01-13-	2009 \$3,024.	09 \$97,505.5	3 \$100,529.6	52 0.53%		
			2 <u>ajk</u>	andy-2 01-13-2	2009 \$27,457.	88 \$72,769.0	\$ \$100,226.91	1 0.23%	J4105 9.40 .	J,
7			3 <u>ajka</u>	andy-4 01-15-2	\$3,076.32	2 \$97,130.39	\$100,206.71	0.21%	70 100 0	
			4 <u>ajka</u>	<u>ndy-5</u> 01-15-20	09 (\$18,743.51	1) \$118,507.45	\$99,763.94	-0.24%	195 00 1.03	
			5 <u>ajkan</u>	<u>dy-1</u> 01-13-200	9 \$75,400.23	\$46,984.74	\$99,094.59	-0.91%	70-09-014	U
		6	<u>ajkar</u>	ndy 01-13-200	\$75,844.18	\$22,888.68	\$98,732.86	-1.27%	67 80 -14	
			Add Mo	ore Teams					778 22 0.01	L C

Home Make a Trade

Registrati

 Summary Report Quickly see the total number of registrations, activations and trades made

# 🖌 🖂

Summary Report



Admin

	A	dmir	1													
	1.14				-	-	ing Arts	ity Leges	-	ate .						
	5.0	2														
	10	-		ALC NO.	are	Loran	-cierr/	DATE NOT	4	1004		1	14.75	1	10403108957	
	sted	lynam.	1 · · · ·				1		agained may faite state any							
	lánna	diam /							Pabeco	a, himself sawd	Process					
	HNG	10.004		1 1					10-		ria .	T				
	147)	+ 1			1					al disal int		T				
- 1	604700	48.07										T				
1	Parties	-e							eluber 1947	Profession I	(Bahas	L				
1	Con These	603							pier	divisions.						
1	death (	r					11		deuth	Sec. 12				1		
1	belo-D				1		11		never 1 de	(marite day)	arg			1		
	a Saariisi	-						_	agentier	Agencian						
1	0.0 rige #1								Here	Male	* Trade	1.0	ly Partially	Owning.	Freenak	
	25 44 X				1			14	Adr							
h	cist4	1			1				Adi	mm						
	carateres (									ey Report	Septemat	des 1	le Miriarical B	-	Section Segur	Tains
tani)	lui 77.4								1.15							-
**	100															
	113	frate-	1-0.0	Faria	Contin	0	14134			( and ( in the local day)	Detroit		liveraera-ce	dina in	and an American	ti al a

Registration File Get an overview of all registered participants and sort them via school, class or other categories

Admin

 1
 4-6017
 streament
 45. provide Million Deg

 1
 80000
 80. Dermit 17
 440004
 36. provide Million Deg

 45000
 80. Dermit 17
 440004
 36. provide Million Deg
 36. provide Million Deg

 45000
 80. Dermit 17
 440004
 56. provide Million Deg
 36. provide Million Deg

 45000
 20. provide Million Deg
 20. provide Million Deg
 36. provide Million Deg
 36. provide Million Deg

 45000
 20. provide Million Deg
 46. provide Million Deg
 36. provide MillionDeg
 36. provide MillionDeg
 36.

decition furnication

a astrict with any

arrainting anarati to ratestimatation 8145,467.24 (8145,665.56) (81 8144,351.47 (8135,567.56) (83

Historical Rankings View week-to-week changes, percentage gains and monthly rank

1011 (ADBALAND) (1009)(2) (1019)(2) (1010) (1010) 1225374 1225374 1225374 12253747 12253747 
 4
 1
 1
 1
 1
 1
 1
 1
 1
 1
 1
 1
 1
 1
 1
 1
 1
 1
 1
 1
 1
 1
 1
 1
 1
 1
 1
 1
 1
 1
 1
 1
 1
 1
 1
 1
 1
 1
 1
 1
 1
 1
 1
 1
 1
 1
 1
 1
 1
 1
 1
 1
 1
 1
 1
 1
 1
 1
 1
 1
 1
 1
 1
 1
 1
 1
 1
 1
 1
 1
 1
 1
 1
 1
 1
 1
 1
 1
 1
 1
 1
 1
 1
 1
 1
 1
 1
 1
 1
 1
 1
 1
 1
 1
 1
 1
 1
 1
 1
 1
 1
 1
 1
 1
 1
 1
 1
 0 0 0 0 a Looker 7 (1/0700) C 0 
 1130,000
 6200,000
 1100,000
 1000,000
 1100,000
 1000,000
 1100,000
 1000,000
 1100,000
 1000,000
 1100,000
 1000,000
 1100,000
 1000,000
 1100,000
 1000,000
 1000,000
 1000,000
 1000,000
 1000,000
 1000,000
 1000,000
 1000,000
 1000,000
 1000,000
 1000,000
 1000,000
 1000,000
 1000,000
 1000,000
 1000,000
 1000,000
 1000,000
 1000,000
 1000,000
 1000,000
 1000,000
 1000,000
 1000,000
 1000,000
 1000,000
 1000,000
 1000,000
 1000,000
 1000,000
 1000,000
 1000,000
 1000,000
 1000,000
 1000,000
 1000,000
 1000,000
 1000,000
 1000,000
 1000,000
 1000,000
 1000,000
 1000,000
 1000,000
 1000,000
 1000,000
 1000,000
 1000,000
 1000,000
 1000,000
 1000,000
 1000,000
 1000,000
 1000,000
 1000,000
 1000,000
 1000,000
 1000,000
 1000,000
 1000,000
 1000,000
 1000,000
 1000,000
 stinger # 12/10/2009 0 0 12-10-1000 8-16.21 Per 
 3
 3
 5
 5
 6
 100
 100
 100
 100
 100
 100
 100
 100
 100
 100
 100
 100
 100
 100
 100
 100
 100
 100
 100
 100
 100
 100
 100
 100
 100
 100
 100
 100
 100
 100
 100
 100
 100
 100
 100
 100
 100
 100
 100
 100
 100
 100
 100
 100
 100
 100
 100
 100
 100
 100
 100
 100
 100
 100
 100
 100
 100
 100
 100
 100
 100
 100
 100
 100
 100
 100
 100
 100
 100
 100
 100
 100
 100
 100
 100
 100
 100
 100
 100
 100
 100
 100
 100
 100
 100
 100
 100
 100
 100
 100
 100
 100
 12/10/2003 9-6.2276 (2/10/2008 9-65.2376 8 0 0 845277 0/16/200 845/2014 945/2014 945/2008 945/2008 945/2008 12/6/2000 C 3 \$130,000.00 \$200,000 \$100,3%-47 \$5.00 \$485.67 0 \$5.00 \$2.00 \$100,000.3 1/30,000.00 4000.000 40.00.00 4100.0PC.47 40.00 6480.67 0 \$0.00 \$0.00 \$1.00,000.00 
 4 (10) (10) (10)
 100 (10)
 1100 (10) (10)
 1100 (10) (10)
 1100 (10) (10)
 1100 (10) (10)
 1100 (10) (10)
 1100 (10) (10)
 1100 (10) (10)
 1100 (10) (10)
 1100 (10) (10)
 1100 (10) (10)
 1100 (10) (10)
 1100 (10) (10)
 1100 (10) (10)
 1100 (10) (10)
 1100 (10) (10)
 1100 (10) (10)
 1100 (10) (10)
 1100 (10) (10)
 1100 (10) (10)
 1100 (10) (10)
 1100 (10) (10)
 1100 (10) (10)
 1100 (10) (10)
 1100 (10) (10)
 1100 (10) (10)
 1100 (10) (10)
 1100 (10) (10)
 1100 (10) (10)
 1100 (10) (10)
 1100 (10) (10)
 1100 (10) (10)
 1100 (10) (10)
 1100 (10) (10)
 1100 (10) (10)
 1100 (10) (10)
 1100 (10) (10)
 1100 (10) (10)
 1100 (10) (10)
 1100 (10) (10)
 1100 (10) (10)
 1100 (10) (10)
 1100 (10) (10)
 1100 (10) (10)
 1100 (10) (10)
 1100 (10) (10)
 1100 (10) (10)
 1100 (10) (10)
 1100 (10) (10)
 1100 (10) (10)
 1100 (10) (10)
 1100 (10) (10)
 1100 (10) (10)
 1100 (10) (10)
 1100 (10) (10)
 1100 (10) (10)
 1100 (10) (10)
 1100 (10) (10)
 1100 (10) (10)
 1100 (10) (10)
 1100 (10) (10)
 1100 (10)
 1100 (10)
 11/ 0/2000 E 12/16/200 8/6/21/8 12/16/22.0 8/6/21/80 12/16/22.0 0 . 
 5 (00,00) 00
 6200,000 00
 6100,070-47
 81 (nt
 6400,070
 6100
 600,000 00
 6100,000,00

 1 (00,000,00
 6400,070 00
 6100,070-47
 81 (nt
 6400,070
 81 (nt)
 80 (nt)
 6100,000,00

 1 (00,000,00
 6400,070 00
 6100,070-47
 81 (nt)
 6100
 80 (nt)
 6100,000,00

 1 (00,000,00
 6100,070,070
 6100,070-47
 81 (nt)
 6100
 80 (nt)
 6100,000,00
 12-10-101 8-18-20-18 12-18-18-18 8-15-20-18-20 8-15-20-28 0 9.45 M Rd 0 c 9 12/18/28 24 PM 0 0 \$130,000.00 \$400,000.00 \$100,570.47 \$5.60 \$4495.67 \$ \$5.60 \$0.00 \$100,000.00 
 V100.000
 D000.000.00
 V100.000
 D000
 V100.000
 D000
 D0000
 D000
 <thD000</th>
 <thD00 19,11,2008 C 3 19,11,2008 C 3 19,11,2008 C 3 0.46 (47.00) 0.46 (47.00) 0.46 (30.00) 0.46 (30.00) 
 V
 Distribution
 12-16-200 6-16-21-20 12-16-2000 8-16-21-20 1-20-20-20 8-16-21-20 8-16-21-20 8-16-21-20 0 0 Colors. e

Activity Report View week-to-week changes, percentage gains and monthly rank

		. No	i a Trade	ity fact the	(inserve)	Anna	est Atres	1			
	Adn	nin									
		-	Angletanthe								
	15.00										
		10.0	1	19M.		Antone	<ul> <li>Herri</li> </ul>	unit:	1 00	1	14/1 A.S. MITO
	Fich	A.A.T.	ayarandan gelasilari asa Antorra, kenduan dapara as							*13987	
	Area	in T								346/101	
	Marca	Max California and I		ipitini Aprovini adatal nel							+140.41 (0
								1			4.545.44 (11.777.777.11)
	Distant	internation		grandfiniting							+ 100 M 100 - 100 - 100
	followed	tuiteet .		distant in the decision is a store				1		11	seeces lines and
l	instants:	2-+Tatefai)		distribution and							- 20.00 (10.000 (10.000))
	Acres 13	411-48-12		and a second second		1		1		1	100-1 (1-1-1-1)
F	and and a		Salan Sala President ra		1		1		-	K++ [[[]]]	
8	-			egeneral Agrosphila		1	- 0	1		418	and the second
	studies #1									5445	a literature
1	and the first and the state of the second se			and the second second	1			0		-	+ /////////////////////////////////////
	Autoria	-	(Leise	tet ay	1					419498	BC
	innerityi	2009.		integ	1		1			4(75.6	(Concerned)

 User Account Admin Get a detailed view of students' portfolios

## Bear Made a Dade My Scotlalle Courses Annach Mart

## Innear Report Replication The Statuted Radius Activity Report Not Account

## 

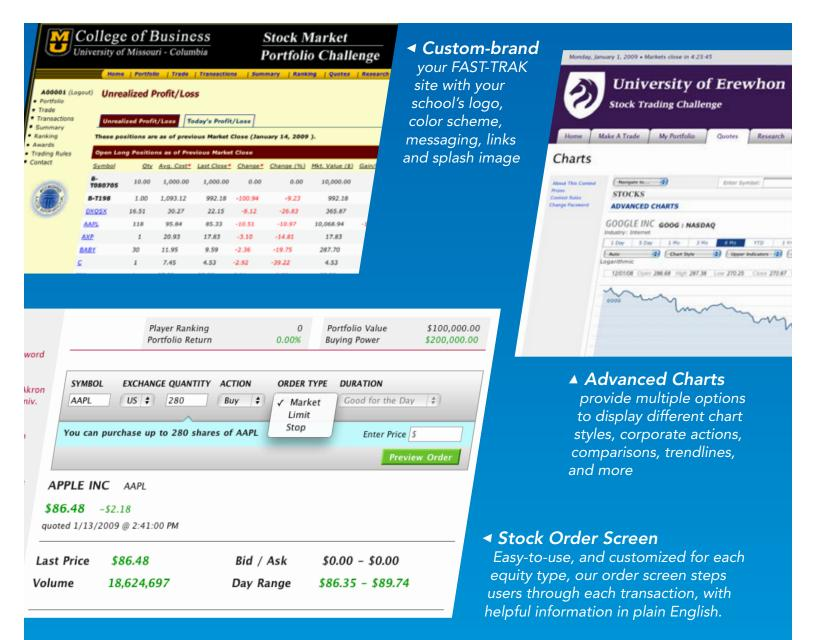
ratio attante

addition and

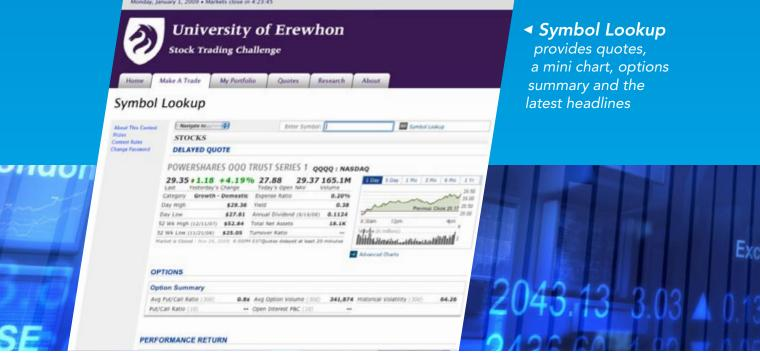
# 4 - 01,201,213 4 - 02,200,20 0 4 - 44,215,554 4 - 42,465,551 − 7,17552130527734

 
 Last (automatic loss)
 Joseph (automatic loss)
 <thJoseph (automatic -

### - 14 .

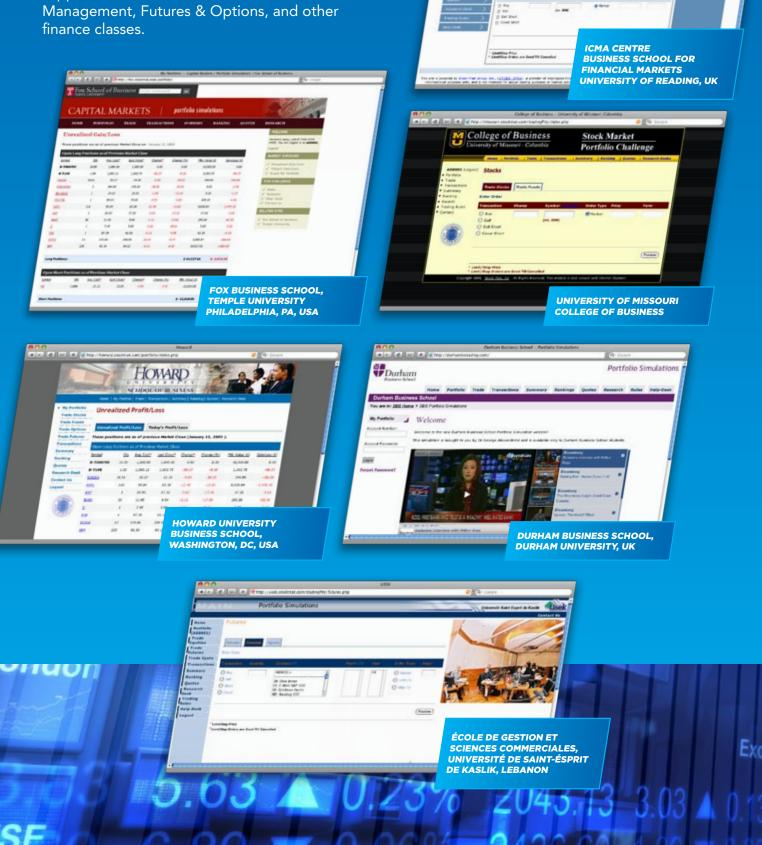


Monday.	tanuary )	1.2009	<ul> <li>Markets</li> </ul>	cloue in	4.22



SINCE 1990, StockTrak.com has been the leading financial simulation site for the college market.

Over 1,000 professors and 50,000 students each year use StockTrak.com as a supplement to their Investments, Portfolio Management, Futures & Options, and other



U.S. Storks 

Portfolio Management Challenge

-

h

JEMA

🐺 The University of Reading





#### UNIVERSITY-BRANDED PORTFOLIO SIMULATIONS

#### FOR MORE INFORMATION

Tom Reti, Director of Educational Sales 1-514-871-2222 ext. 232 treti@stocktrak.com

## STOCK TRAK GROUP

ondon

Place Alexis Nihon, Tower 2 3500 Boulevard de Maisonneuve West, Suite 1650 Montreal, Canada H3Z 3C1

34

DOW

TEL 1 (514) 871-2222 FAX 1 (514) 871-8561

www.stocktrak.com отсвв: sткg